

<u>Technical Specifications of Closed Lifeboat</u>

Type/Code: LB01

Dimensions: 5,68X2,45X2,96

Capacity: 23

Weight: 2980 Kg

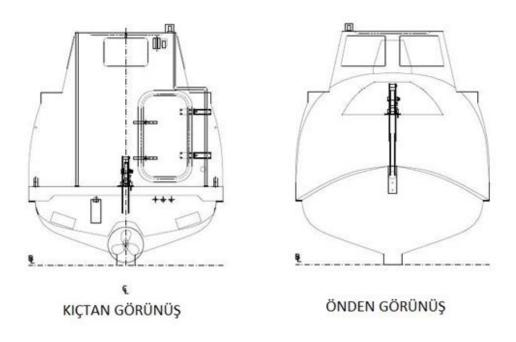
Engine Power: 4 stroke inboard engine

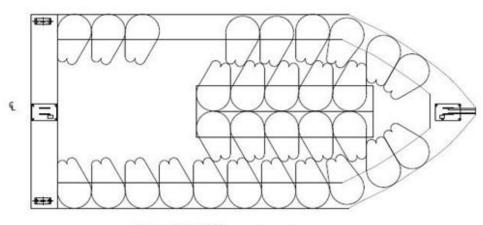
Fuel Tank Capacity: 200 Lt

Class: RMRS

We produce the lifeboats for 19 people, but we can produce it according to the request of the client.

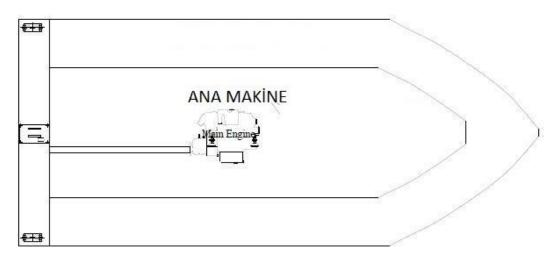
GENERAL LAYOUT

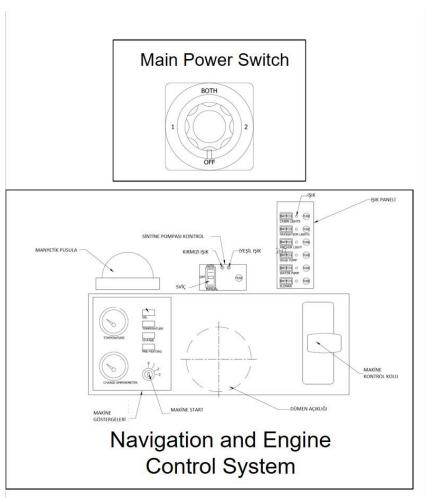




ANA GÜVERTE

MAIN ENGINE





FIRE EXTINGUISHING SYSTEM

The fire extinguishing system is designed to wash the entire boat.

